

Security Using Colors and Armstrong Numbers

S. Jambhale^{#1}, S.Bakde^{#2}, P.Kedar^{#3}, Prof. S. R. Patil^{#4} *Computer Department, Sinhgad Institute of Technology, Lonavala, Maharashtra, India*

In the present world scenario it is difficult to transmit data from one place to another with security. This is because hackers are becoming more powerful nowadays. To ensure secured data transmission there are several techniques being followed. One among them is cryptography which is the practice and study of hiding information.

Encryption and decryption require the use of some secret information, usually referred to as a key. The data to be encrypted is called as plain text. The encrypted data obtained as a result of encryption process is called as cipher text. Depending on the encryption mechanism used, the same key might be used for both encryption and decryption, while for other mechanisms, the keys used for encryption and decryption might be different.

Now any color is the combination of three primary colors Red, Green and Blue in fixed quantities. A color is stored in a computer in form of three numbers representing the quantities of Red, Green and Blue respectively. This representation is called RGB representation which is used in computers to store images in BMP, JPEG and PDF formats. Here each pixel is represented as values for Red, Green and Blue. Thus any color can be uniquely represented in the three dimensional RGB cube as values of Red, Green and Blue.

Therefore, in our approach we make use of colors whose values serve as a password for initial authentication and encryption decryption process.

Date of Submission: 24 May 2014	Date of Publication: 10 June 2014

I. INTRODUCTION

To ensure secured data transmission there are several techniques being followed. One among them is cryptography which is the practice and study of hiding information. Cryptography, to most people, is concerned with keeping communications private. Indeed, the protection of sensitive communications has been the emphasis of cryptography all through much of its history. Encryption is the transformation of data into some unreadable form. Its purpose is to ensure privacy by keeping the information hidden from anyone for whom it is not intended, even those who can see the encrypted data. Decryption is the reverse of encryption; it is the transformation of encrypted data back into some intelligible form.

Today governments use sophisticated methods of coding and decoding messages. One type of code, which is extremely difficult to break, makes use of a large matrix to encode a message. The receiver of the message decodes it using the inverse of the matrix. This first matrix is called the **encoding matrix** and its inverse is called the **decoding matrix**

An Armstrong number is an n-digit base b number such that the sum of its (base b) digits raised to the power n is the number itself. Hence 153 because 13 + 53 + 33 = 1 + 125 + 27 = 153.

Much more information can be found at the site of Lionel Deimel. The most principal information is that the number of Armstrong numbers for a particular base is finite. So, theoretically, you could list all Armstrong numbers up to a particular base, and that is what I have done, using a program of course. My first program was pretty fast compared to what I have found later in the literature. For instance I found references of weeks of computing all base 10 Armstrong numbers while my program did it at that time in about 34 minutes. Compare that to my current desktop computer (fairly old) which does it in 11 minutes, and my next desktop computer which will perform the same feat in 1.5 minutes! But searching times will be exponential on the base. The last base I did on the old computer (a CDC Cyber) was 12, and it took 36 hours 6 minutes and 30.061 seconds back in 1985. Later (1997) we had faster local computers so I could complete the search until base 16, but it still took quite some time.

II. CRIPTOGRAPHY

Cryptography, to most people, is concerned with keeping communications private. Encryption is the transformation of data into some unreadable form. Its purpose is to ensure privacy by keeping the information hidden from anyone for whom it is not intended. Decryption is the reverse of encryption; it is the transformation of encrypted data back into some intelligible form. Encryption and decryption require the use of some secret information, usually referred to as a key. The data to be encrypted is called as plain text. The encrypted data obtained as a result of encryption process is called as cipher text. Depending on the encryption mechanism used, the same key might be used for both encryption and decryption, while for other mechanisms, the keys used for encryption and decryption might be different.

A. Types of Cryptographic Algorithm

There are several ways of classifying cryptographic algorithms. In general they are categorized based on the number of keys that are employed for encryption and decryption, and further defined by their application and use

as in [1]. The three types of algorithms are depicted as follows:

1) Secret Key Cryptography (SKC): Uses a single key for both encryption and decryption. The most common algorithms in use include Data Encryption Standard (DES), Advanced Encryption Standard (AES).

2) *Public Key Cryptography (PKC):* Uses one key for encryption and another for decryption. RSA (Rivest, Shamir, Adleman) algorithm is an example.

3) *Hash Functions:* Uses a mathematical transformation to irreversibly "encrypt" information. MD (Message Digest) algorithm is an example.

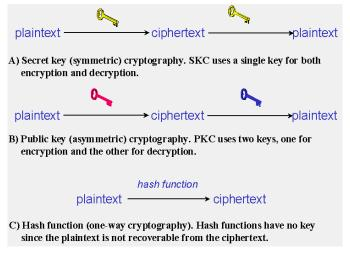


Fig. 1 Types of Cryptographic Algorithms

B. RGB Color Model

Any color is the combination of three primary colors Red, Green and Blue in fixed quantities. A color is stored in a computer in form of three numbers representing the quantities of Red, Green and Blue respectively. This representation is called RGB representation which is used in computers to store images in BMP, JPEG and PDF formats. Here each pixel is represented as values for Red, Green and Blue. Thus any color can be uniquely represented in the three dimensional RGB cube as values of Red, Green and Blue.

The RGB color model is an additive model in which Red, Green and Blue are combined in various ways to produce other colors. By using appropriate combination of Red, Green and Blue intensities, many colors can be represented.

Typically, 24 bits are used to store a color pixel. This is usually apportioned with 8 bits each for red, green and blue, giving a range of 256 possible values, or intensities, for each hue. With this system, 16 777 216 (256[^] 3 or 2[^]24) discrete combinations of hue and intensity can be specified.

III. PROPOSED SYSTEM

A. Introduction

The existing techniques involve the use of keys involving prime numbers and the like. As a step further ahead let us considers a technique in which we use Armstrong numbers and colors. Further we also use a combination of substitution and permutation methods to ensure data security.

We perform the substitution process by assigning the ASCII equivalent to the characters. Permutation process is performed by using matrices as in [2] and Armstrong number.

In this technique the first step is to assign a unique color for each receiver. Each color is represented with a set of three values. For example violet red color is represented in RGB format as (238, 58,140). The next step is to assign a set of three key values to each receiver.

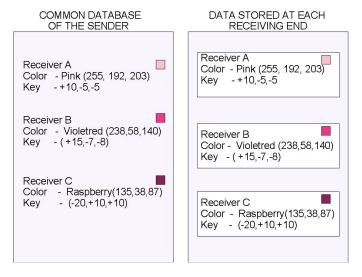
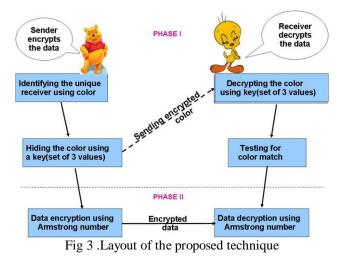


Fig 2: Data at Sender and Receiver ends.

The sender is aware of the required receiver to whom the data has to be sent. So the receiver's unique color is used as the password. The set of three key values are added to the original color values and encrypted at the sender's side. This encrypted color actually acts as a password. The actual data is encrypted using Armstrong numbers.

At the receiver's side, the receiver is aware of his own color and other key values. The encrypted color from the sender is decrypted by subtracting the key values from the received set of color values. It is then tested for a match with the color stored at the sender's database. Only when the colors are matched the actual data can be decrypted using Armstrong numbers. Usage of colors as a password in this way ensures more security to the data providing authentication. This is because only when the colors at the sender and receiver's side match with each other the actual data could be accessed.



B. Illustration

1) Encryption: As an illustration let us assume that the data has to be sent to a receiver (say A) who is assigned the color raspberry (135, 38, 87). Let the key values to be added with this color value be (-10, +5, +5). Let the Armstrong number used for data encryption be 153.

Step 1: (Creating password)

Initially the sender knows the required receiver to be A. So the key values are added with the color values assigned for receiver A.

Now a newly encrypted color is designed for security check.

Step 2: (Encryption of the actual data begins here)

Let the message to be transmitted be "CRYPTOGRAPHY". First find the ASCII equivalent of the above characters.

C R Y P T O G R A P H Y 67 82 89 80 84 79 71 82 65 80 72 89

Step 3: Now add these numbers with the digits of the Armstrong number as follows

Step 4: Convert the above data into a matrix as follows A=

68	81	72	81
87	109	207	77
92	88	92	92

Step 5: Consider an encoding matrix... B =

25	9
25	27
	25 125

Step 6: After multiplying the two matrices (B X A) we get C =

	779	890	1383	742]
	3071	3598	6075	2834
ļ	13427	16082	28431	12190

The encrypted data is ...

779, 3071, 13427, 890, 3598, 16082, 1383, 6075, 28431, 742, 2834, 12190

www.theijes.com

The above values represent the encrypted form of the given message.

2) **Decryption:** Decryption involves the process of getting back the original data using decryption key. The data given by the receiver (the color) is matched with the data stored at the sender's end. For this process the receiver must be aware of his own color being assigned and the key values.

Step 1: (Authenticating the receiver)

For the receiver A (as assumed) the actual color being assigned is Raspberry. (135, 38, 87), the key values (set of three values) are subtracted from the color being received to get back the original color.

The decryption is as follows.

125 43 92 (Received data) (-) -10 5 5 (Key values) ------135 38 87

The above set of values (135, 38, 87) is compared with the data stored at the sender's side. Only when they both match the following steps could be performed to decrypt the original data.

Step 2: (Decryption of the original data begins here)

The inverse of the encoding matrix is

$$(-1/240)^* \begin{bmatrix} -450 & 240 & -30 \\ -18 & 24 & -6 \\ 100 & -120 & 20 \end{bmatrix}$$

D =

Step 3: Multiply the decoding matrix with the encrypted data

68	81	72	81]
		207	77
92	88	92	92

(D X C) we get

Step 4: Now transform the above result as given below

68 87 92 81 109 88 72 207 92 81 77 92

Step 5: Subtract with the digits of the Armstrong numbers as follows

 68
 87
 92
 81
 109
 88
 72
 207
 92
 81
 77
 92

 (-)1
 5
 3
 1
 25
 9
 1
 125
 27
 1
 5
 3

 67
 82
 89
 80
 84
 79
 71
 82
 65
 80
 72
 89

Step 6: Obtain the characters from the above ASCII equivalent

67 82 89 80 84 79 71 82 65 80 72 89 C R Y P T O G R A P H Y

C. Advantages:

The above technique involves keys with a minimum length of 8 bits for Armstrong numbers. This minimum key length reduces the efforts taken to encrypt the data. The key length can be increased if needed, with increase in character length. This increases the complexity thereby providing increased security.

This technique ensures that the data transfer can be performed with protection since it involves two main steps. First step is to convert the characters into another form, by adding with the digits of the Armstrong numbers. Second step is to encode using a matrix to form the required encrypted data.

Tracing process becomes difficult with this technique. This is because the Armstrong number is used differently in each step. The key can be hacked only if the entire steps involved in the encoding process is known earlier.

This technique could be considered as a kind of triple DES algorithm since we use three different keys namely the colors, key values added with the colors and Armstrong numbers.

Unless all the three key values along with the entire encryption and decryption technique is known the data cannot be obtained. So hacking becomes difficult mainly because of the usage of colors.

Simple encryption and decryption techniques may just involve encoding and decoding the actual data. But in this proposed technique the password itself is encoded for providing more security to the access of original data.

D. Project Scope:

Encryption and decryption require the use of some secret information, used for new technology as color and Armstrong number usually referred to as a key. Depending on the encryption mechanism used, the same key might be used for both encryption and decryption, while for other mechanisms, the keys used for encryption and decryption might be different.

IV. CONCLUSIONS

The above combination of secret key and public key cryptography can be applied mainly in military where data security is given more importance. This technique provides more security with increase in key length of the Armstrong numbers. Thus usage of three set of keys namely colors, additional set of key values and Armstrong numbers in this technique ensures that the data is transmitted securely and accessed only by authorized people.

REFERENCES

- [1] "Security Using Colors and Armstrong Numbers" by S. Pavithra Deepa, S. Kannimuthu, V. Keerthika 1,3UG Student, Department of IT, Sri Krishna College of Engineering and Technology.
- [2] "Data Security Using Armstrong Numbers" by S. Belose, M. Malekar, S. Dhamal, G. Dharmawat, and N. J. Kulkarni, Department of Computer, Dyanganga College of Engineering and Research.
- "Enhancing Security in Message Passing Between Sender and Receiver Using Colors and Armstrong Numbers" by M. Renuga Devi, [3] S. Christober Diana 'International Conference on Computing and Control Enginnering (ICCCE 2012), 12 & 13 April, 2012'. Atul Kahate, "Cryptography and Network Security", Tata McGraw Hill Publications
- [4]
- http://aix1.uottawa.ca/~jkhoury/cryptography.htm [5]
- http://www.scribd.com/doc/29422982/Data-Compression-and- Encoding-Using-Col [6]