

Brain Controlled Artificial Legs

R.ANJALI

-----ABSTRACT-----

This paper describes a brain controlled robotic leg which is designed to perform the normal operations of a human leg. After implanting this leg in a human, the leg can be controlled with the help of user's brain signals alone. This leg behaves similar to a normal human leg and it can perform operation like walking, running, climbing stairs etc. The entire system is controlled with the help of advanced microcontrollers and digital signal processors. The signals are taken out from the human brain with the help of electroencephalography technique. The person can perform operations like walking, running etc just by their thought. This system will be very much suitable for those who lost their legs in accidents and the proposed system is hundred percent feasible in the real time environment with the currently available technology.

The Brain Controlled Artificial Legs are very much cost effective when compared to the normal Artificial legs which is available in the market. The reduction in cost of the proposed system is found to be above 80% when compared to the existing system. Moreover, the user can have

full control over the artificial legs which is not possible in the existing system.

Date of Submission: 01 February 2014 Date of Acceptance: 20 February 2014





I. INTRODUCTION:

This paper describes a brain controlled robotic leg which is designed to perform the normal operations of a human leg. After implanting this leg in a human, the leg can be controlled with the help of user's brain signals alone. This leg behaves similar to a normal human leg and it can perform operation like walking, running, climbing stairs etc. The entire system is controlled with the help of advanced microcontrollers and digital signal processors. The signals are taken out from the human brain with the help of electroencephalography technique. The person can perform operations like walking, running etc just by their thought. This system will be very much suitable for those who lost their legs in accidents andthe proposed system is hundred percent feasible in the real time environment with the currently available technology. The Brain Controlled Artificial Legs are very much cost effective when compared to the normal Artificial legs which is available in the market. The reduction in cost of the proposed system is found to be above 80% when compared to the existing system. Moreover, the user can have full control over the artificial legs which is not possible in the existing system.

A brain-computer interface (BCI), sometimes called a direct neural interface or a brain-machine interface, is a direct communication pathway between a human or animal brain and an external device. In this definition, the word brain means the brain or nervous system of an organic life form rather than the mind. Computer means any processing or computational device, from simple circuits to the complex microprocessors and microcontrollers. An interesting question for the development of a BCI is how to handle two learning systems:

The machine should learn to discriminate between different patterns of brain activity as accurate as possible and the user of the BCI should learn to perform different mental tasks in order to produce distinct brain signals. BCI research makes high demandson thesystem and software used. Parameterextraction, pattern recognition and classification are the main tasks to be performed in a brain signals. In this paper it is assumed that the user of this system has one leg which is functioning fully and the system is designed accordingly. This system can be extended for both the legs and it is not limited to the basic operation of human legs such as walking, running, climbing stairs etc. It can also perform operations like cycling, hopping etc

Brain Waves

Electrical activity emanating from the brain is displayed in the form of brainwaves. There are four categories of these brainwaves ranging from the most activity to the least activity. When the brain is aroused and actively engaged in mental activities, it generates beta waves. These beta waves are of relatively low amplitude, and are the fastest of the four different brainwaves. The frequency of beta waves ranges from 15 to 40 cycles a second. The next brainwave category in order of frequency is

Alpha. Where beta represented arousal, alpha represents non-arousal. Alpha

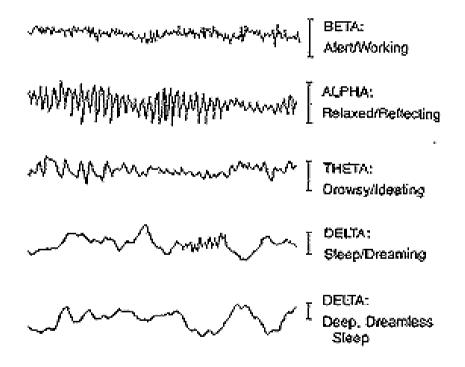


Fig 1: Different Types of Brain Waves

In the proposed system alpha waves and beta waves are used from the brain for signal processing. It is assumed that the person is in alpha state and beta state (which is the case normally) and these waves are taken out from the human brain and converted in the form of electrical signals with the help of electrode caps. The following figure shows the different types of waves and also the mental state of the person. Those waves usually vary from a frequency of 1Hz to 40 HZ.



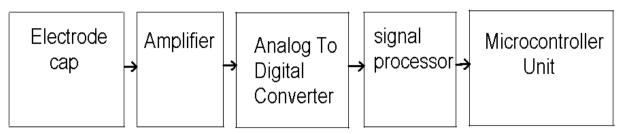


Fig2 : General Block Diagram of the Proposed System

Fig 2 shows the general block diagram of the proposed system. Electrode cap is placed in the scalp of the person. The signals taken out from the human brain will be in the range of mV and μ V. Hence they are fed to an amplifier. Then it is sent to a Analog to Digital Converter to convert the analog brain signals in to digital form. Then it is sent to a signal processor where parameterextraction,

pattern classification and pattern entification are done. These digital signals are fed as input to microcontroller unit. The last four units (Amplifier, Signal Processor, Analog to Digital Converter and Microcontroller Unit) are placed inside the artificial leg. The output of the microcontroller unit is fed to the driving circuit. Let us see about these blocks in detail.

III. ELECTRODE CAP:



Fig 3 shows a person wearing an electrode cap. These electrode caps contains electrodes which are placed on the skull in an arrangement called 10-20 system, a placement scheme devised by the international federation of societies of EEG. In most applications 19 electrodes are placed in the scalp. Additional electrodes can be added to the standard set-up when a clinical or research application demands increased spatial resolution for a particular area of the brain. High-density arrays (typically via cap or net) can contain up to 256 electrodes more-or-less evenly spaced around the scalp. The main function of the electrode cap is to take the brain signals in the form of electrical signals. The signals taken out from the Electrode cap are fed to an amplifier.

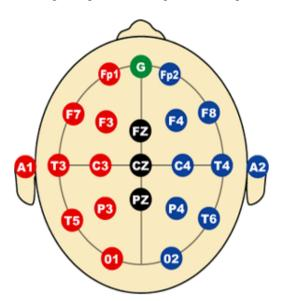


Fig 3: A person wearing electrode cap

AMPLIFIER: The output signal from the electrode cap will be in the range of mV and μ V. So, these signals will not be suitable for signal processing. Hence these signals are fed to an amplifier. Each electrode is connected to one input of a differential amplifier (one amplifier per pair of electrodes); a common system reference electrode is connected to the other input of each differential amplifier. These amplifiers amplify the voltage between the active electrode and the reference (typically1,000–100,000 times, or 60–100 dB of voltage gain).

ANALOG TO DIGITAL CONVERTER: The output signals from the amplifier are analog innature. heyalso contain some unwanted signals. Hence the output signals are filtered using high pass and low pass filters. The high-pass filter typically filters out slow artifact whereas thelow-passfilterfiltersouthigh-frequency artifacts. After the signal is filtered they cannot be directly fed to a digital signal processors and microcontroller unit as they are in analog form. Hence these signals are sent to an Analog to Digital converter to convert the incoming analog signals in to digital signals.

SIGNAL PROCESSOR: Using the output signal from the A/D converter, parameter extraction, pattern classification and pattern identification are done. Then the signals are fedtoa Fast Fourier Transform Unit. This is done to simplify the calculations. An FFT algorithm computes the result in O ($N \log N$) operations instead of O (N^2) operations. The output signals from the signal processor are fed to a Microcontroller unit.

MICROCONTROLLER UNIT: The output signals from the signal processor are fed to a microcontroller unit. This microcontroller unit performs the robotic operation with the help of a stepper motor. It will control the operations such as walking, running, etc depending upon the input signal. For different patterns of input signals it will be pre-programmed to do a specific operation. The reference signal will be already stored in the microcontroller memory in digital form. Usually an 8 bit or+ a 16

bit microcontroller is preferred depending upon the number of operations to be performed. The complexity of the microcontroller programming increases with the number of operations which has to be performed.

WORKING OF THE PROPOSED:

SYSTEM

For every human activity the brain waves changes its pattern. For example, if a person moves his/her hands then a specific pattern of brain wave is obtained and if the same person moves his/her legs then a different pattern of brain wave is obtained. Even if a person thinks of moving his/her legs a brain wave of specific pattern is produced and it is sent to the legs and then the operation of moving the legs is performed. The same brain

waves are produced even for a person who is not having his/her legs. But the operation of moving the legs will not be performed due to the absence of legs. So, just by thinking of moving the legs, a brain wave which is capable of performing a specific operation is generated in the brain. Due to the lack of the appropriate system, the activity will not be performed successfully. In the proposed system, the brain waves are pre-recorded for each operation to be performed and these waves are used as reference signals. These signals are stored in the microcontroller memory. For each reference signalin the microcontroller memory, the robotic leg is pre-programmed to do a specific operation. When the reference signal matches with the actual signal from the user's brain, the robotic leg will do the pre-programmed operation with the help of the microcontroller. For example, let us say that the user is thinking of walking. So a brain wave will be produced. These waves are processed and then it is converted in to digital signals. These signals are compared with the pre-recorded reference signals and a match in the signal pattern will be found in the microcontroller. The operation for this particular pre-recorded signal will be pre-rogrammed in the microcontroller circuit i.e. walking and thus the microcontroller will send the control signal to theartificial robotic leg and the robotic leg will perform the required operation. Usually a stepper motor controlled robotic leg is used for this purpose. Similarly to walking, other operations can also be performed using the artificial leg. This system is very user friendly and the system can be designed according to the user's requirements i.e. the number of operations required for the user can be fixed by him and the system can be designed accordingly. So the number of operations that has to be performed by the leg can be increased or decreased and the complexity of the design varies accordingly. This idea can be extended for both the legs and both the legs can be made to do operations like walk, run etc simultaneously. Thus the system is versatile. This system is hundred percent feasible in the real time environment and it can be implanted to any human irrespective of their age.

Figure 5, 6, 7, 8, 9 and 10 shows some of the pictures of artificial legs.



Fig 5: Proposed Model of the artificial legs



Fig 6: Internal appearance of the artificial leg.

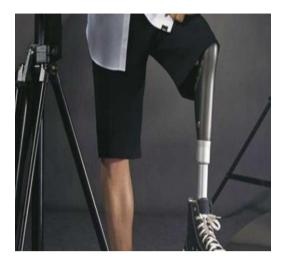


Fig 7: External Appearance of the artificial leg



Fig 8: Walking down the stairs using artificial legs



Fig 9: Artificial legs fitted to both the limbs



Fig 10: Walking with artificial legs.

POWER SUPPLY

These artificial legs are powered by a small lithium-ion battery which has to be charged once in

2 day. Lithium-ion batteries have very high charge density (i.e. a light battery will store a lot of energy). They are of ultra-slim design and hence they occupy very less space. Moreover their life time will be longer when compared to other batteries. Hence they are preferred when compared to other batteries. Moreover they have longer life time when compared to other batteries.

NORMAL ARTIFICIAL LEGS:

Normal Artificial Legs, available in the market, is very costly. They use a group of sensors and a complex algorithm for their operation which makes the existing system very costly. This disadvantage has been overcome in the Brain Controlled Artificial Legs as they don't use any sensors for their operation. Moreover the normal artificial legs are 100% dynamic in operation. Hence the chance of occurrence of an error is more in those systems. External appearance and output of both the legs are same. But the method of operation is different. Hence the Brain Controlled Artificial Legs are cost effective.

Brain Controlled

Artificial Legs

- [1] Ease of
- [2] Construction
- [3] Cost is not more than Rs.5,00,000
- [4] User can have full control over the artificial leg.

Normal Artificial

Legs 1. Complex in construction 2. Cost is about \$80,000-\$90,000(Rs.35,00,000 to Rs.40,00,000) 3. User cannot have full control over the artificial leg. 4. Semi-Automatic

4. Fully Automatic

DIFFERENCE BETWEEN THE BRAIN

Sensors are absent.
Sensors are present

CONTROLLED ARTIFICIAL LEGS AND THE NORMAL ARTIFICIAL LEGS:

6. Requires simple control unit.

6. Requires complex control unit.

Brain Controlled	Normal Artificial
Artificial Legs	Legs
1. Ease of	1. Complex in
Construction	construction
2. Cost is not more	2. Cost is about
than Rs.5,00,000	\$80,000-
	\$90,000(Rs.35 <u>.00.000</u>
	to Rs.40,00,000)
3. User can have full	3. User cannot have
control over the	full control over the
artificial leg.	artificial leg.
4. Semi-Automatic	4. Fully Automatic
5. Sensors are absent.	5. Sensors are present
6. Requires simple	6. <u>Requires</u> complex
control unit.	control unit.

CONCLUSION:

Forty years ago, the technology was so basic. Newton said. "Leg sockets were made out of wood, offering the equivalent of a door hinge at the knee". But with the recent advancement in the technology, Brain Controlled Artificial leg can be made as a reality. The performance of the proposed system will be better than the existing artificial legs as the user has full control over the Brain Controlled Artificial Legs. Hence it behaves like a normal human leg. The built-in battery lasts anywhere from 25 to 40 hours so it can support a full day's activity. The recharge can be performed overnight or while traveling in a car via a cigarette lighter adapter. The cost of the proposed system is found to be very less when compared to the existing ones. So, even the middle class people

Who cannot purchase the existing artificial legs can make use of this proposed system. With this systemlife can be made easier for the handicapped persons and they can also do their day-to-day activities normally without any difficulties.

REFERENCES:

- [1]
- Digital SignalProcessing Principles, Algorithms and Applications" by J.G.Proakis and D.G.Manolakis. Digital SignalProcessing: Principles, Devices and Applications" by Norman Barrie jones and J.D.Mack Watson. A guide to Methods in the Bio-Medical Sciences" by Ronald B.Corley. [2]
- [3]
- Handbook of Bio-Medical Instrumentation" by R.S.Khandpur. [4]
- Integrated Electronics: Analog and Digital Circuits and System" by Jacob Millman and Christos C.Halkias [5]
- [6] http://www.wikipedia.org
- http://www.ece.ubc.ca [7]
- [8] http://www.electrodesales.com
- [9] http://www.moberg.com
- [10] http://www.engadget.com
- http://www.ibva.com/ [11]